

D-Lab Spring 2010



# Today in class:

- Review of the Design Process
- Design for Manufacture
  - No Spare Parts
- Books Assignment
- Readings



# D-Lab Design for Manufacture



### DfM Definition:

Adapting a design to make it more easily manufactured and to reduce its manufacturing costs.



### DfM Definition:

To give consideration at the design phase of a product how it will be manufactured.

# DfM in the Product Development Process

Planning

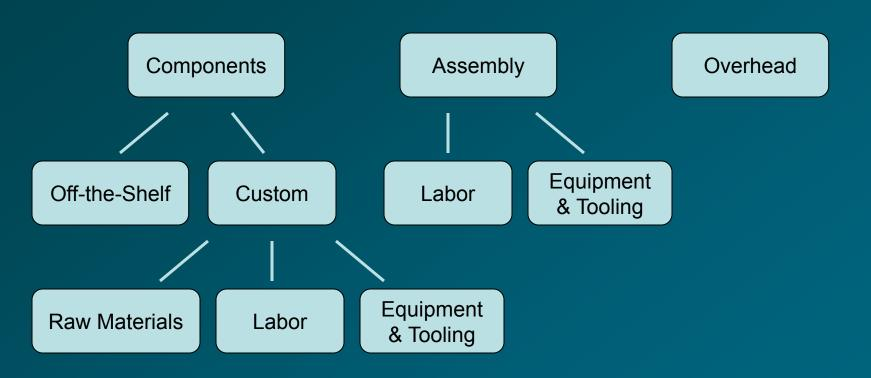




# Special Considerations for Developing Countries


- Job creation
- Resource availability
- Supply chains
- Scale
- Replicability

# Manufacturing Costs





# Four Paradigms

- Manufactured locally Assembled locally Maintained locally
- Manufactured in urban centers
   Assembled locally
   Maintained locally
- Manufactured in urban centers
   Assembled in urban centers
   Maintained locally
- Manufactured in urban centers
   Maintained in urban centers










# Commonly Available Materials

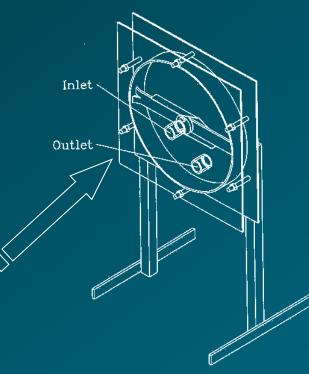


© source unknown. All rights reserved. This content is excluded from our Creative Commons license. For more information, see http://ocw.mit.edu/fairuse.

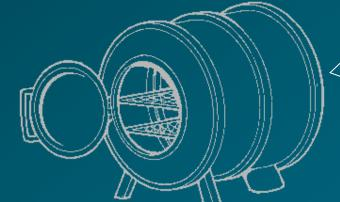


# Car Parts









# Bicycle Parts










## Best Live-Action Manufacturing in Developing Countries Short Film

Image of "Oscar" film award trophy removed due to copyright restrictions.

# Jigs & Fixtures











# Keys to DfM in Developing Countries

- Understand manufacturing capabilities
- Incorporate the most accessible, affordable manufacturing techniques into your detailed design



# Design for Assembly

"a process for improving product design for easy and low-cost assembly, focusing on functionality and on assemblability concurrently."

-- Vincent Chan & Filippo A. Salustri



# Design for Assembly

- Reduce cost of assembly
- Improve quality and reliability
- Reduce part inventory
- Reduce production equipment

# Special Considerations for Developing Countries

- Job Creation
- Resource Availability
- Scale
- Repeatability

# Assembly Methods

- Manual assembly
- Fixed automatic assembly
- Flexible automatic assembly

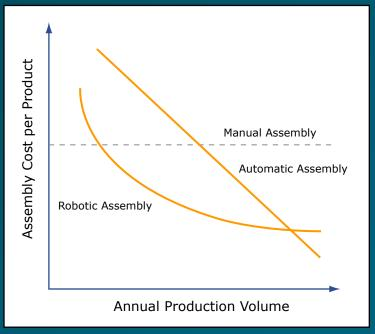


Image by MIT OpenCourseWare.

# Design Guidelines for Manual Assembly

- eliminate the need for workers to make decisions or adjustments.
- ensure accessibility and visibility.
- eliminate the need for assembly tools and gauges (i.e. prefer self-locating parts).

### Basic DFA Guidelines

- minimize the number of different parts use "standard" parts.
- minimize the number of parts.
- avoid or minimize part orientation during assembly (i.e. prefer symmetrical parts).
- prefer easily handled parts that do not tangle or nest within one another.

### Basic DFA Guidelines

- Minimize part count by incorporating multiple functions into single parts
- Modularize multiple parts into single subassemblies
- Assemble in open space, not in confined spaces; never bury important components or components that require maintenance
- Make parts such that it is easy to identify how they should be oriented for insertion

#### Basic DFA Guidelines

- Prefer self-locating parts
- Provide alignment features
- Eliminate fasteners
- Don't put fasteners in places where you can't get access to

MIT OpenCourseWare http://ocw.mit.edu

EC.720J / 2.722J D-Lab II: Design Spring 2010

For information about citing these materials or our Terms of Use, visit: http://ocw.mit.edu/terms.