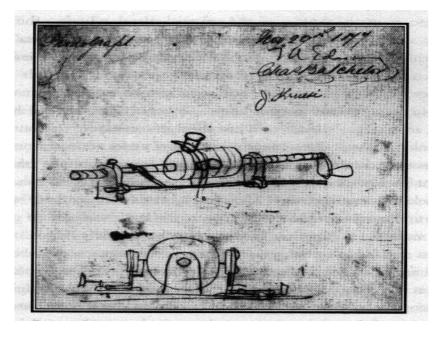
# 6.003: Signals and Systems

From LPs to CDs – and how 6.003 helps get you there

December 8, 2011












Image by Infrogmation on Wikimedia Commons.

Photo of Pioneer record player removed due to copyright restrictions.



Photo of Grado phono cartridge removed due to copyright restrictions.

LPs: 100 years of optimization  $\rightarrow$  good fidelity, but

- fragile: easily scratched
- lots of distortions: e.g., wow and flutter
- expensive

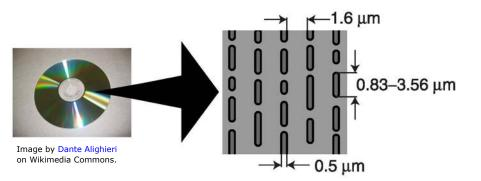
CDs: much higher fidelity

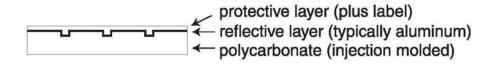
- nearly indestructible
- very low distortion
- inexpensive

 $\rightarrow$  many of these advantages made possible by concepts from Signals and Systems!



Image by Dante Alighieri on Wikimedia Commons.





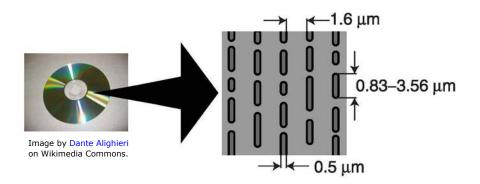
LPs: 100 years of optimization  $\rightarrow$  good fidelity, but

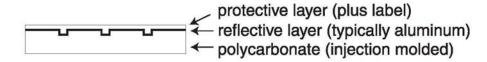
- fragile: easily scratched
- lots of distortions: e.g., wow and flutter
- expensive

CDs: much higher fidelity

- nearly indestructible √
- very low distortion
- inexpensive

 $\rightarrow$  many of these advantages made possible by concepts from Signals and Systems!

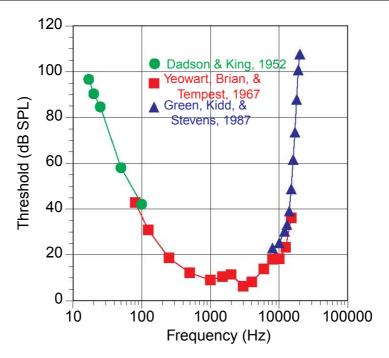


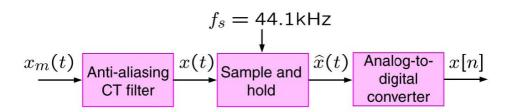


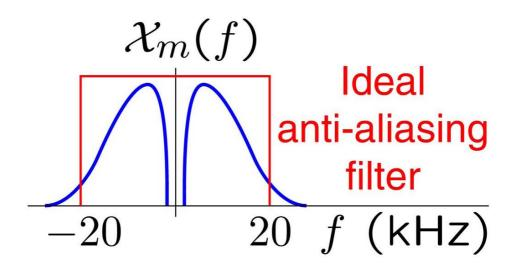
Continuous signal (audio)

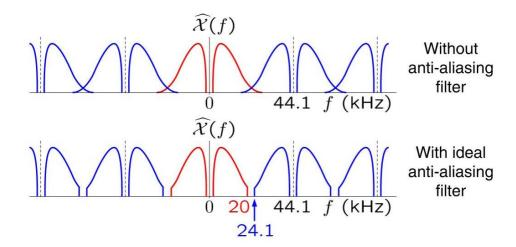
Discrete storage (pits and lands)

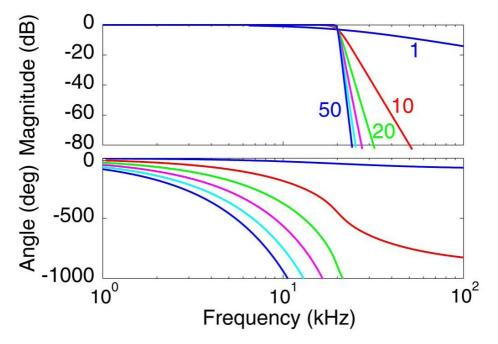
 $\rightarrow \text{ sampling!}$ 

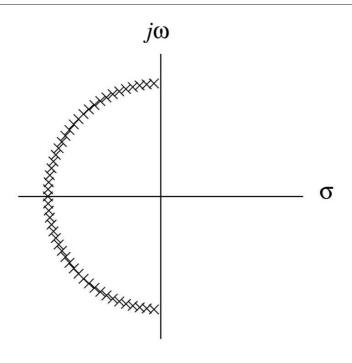


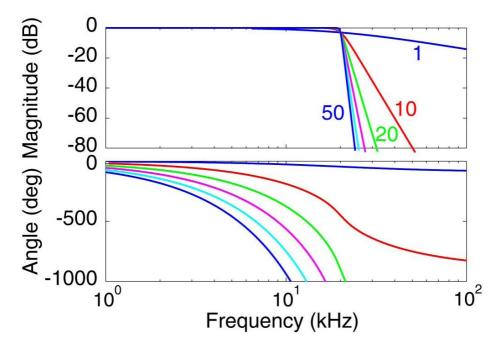


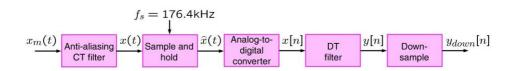


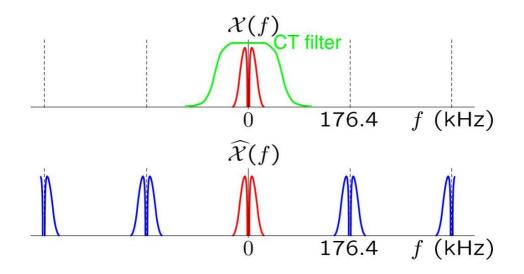


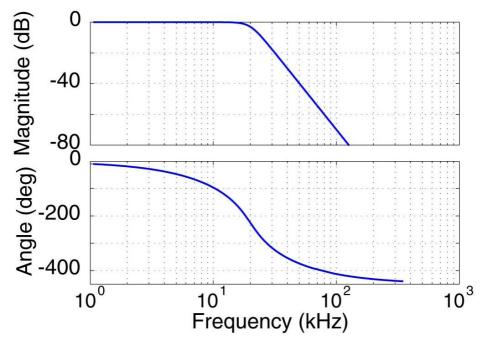


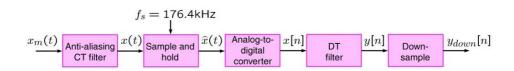


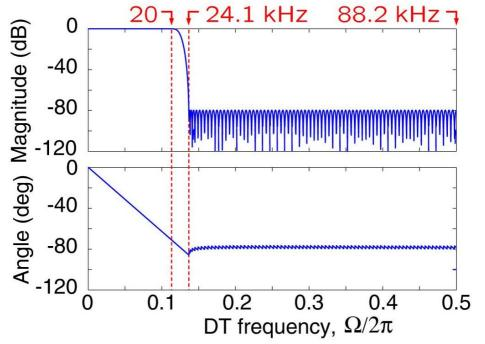


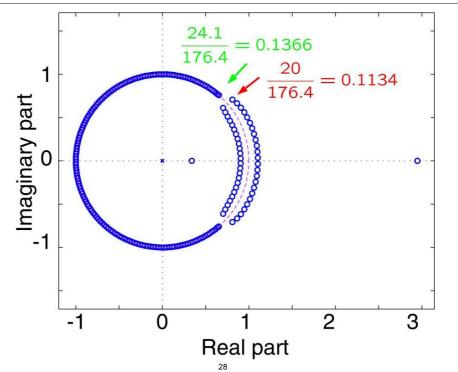


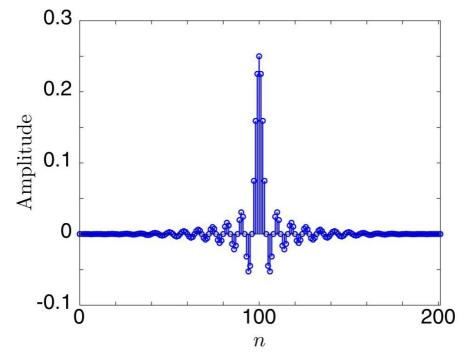


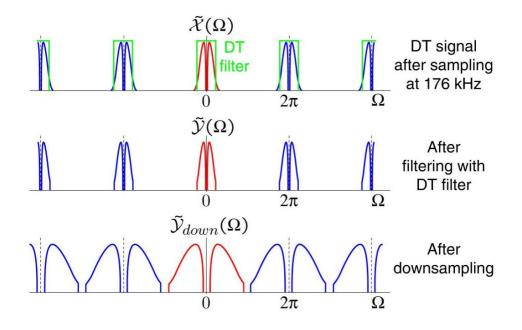












LPs: 100 years of optimization, good fidelity, but

- fragile: easily scratched
- · lots of distortions: e.g., wow and flutter
- expensive

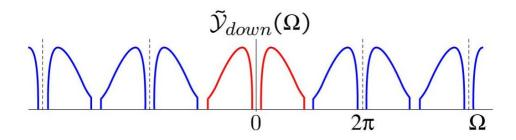
CDs: much higher fidelity

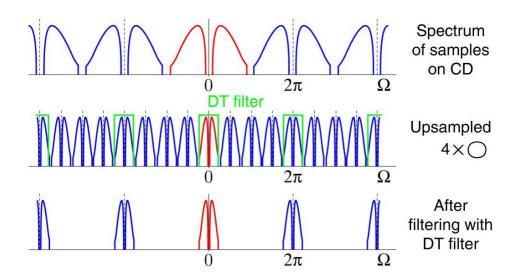
- nearly indestructible
- very low distortion
- very cheap
- → many of these advantages made possible by concepts from Signals and Systems!

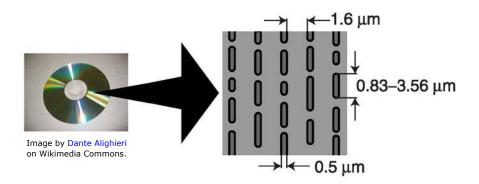
### Audio $\rightarrow$ bits:

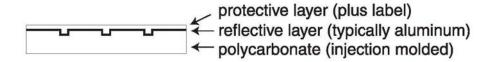
- sampling
- filtering
- DT processing of CT signals
- downsampling

Next issue: how to you build a player?

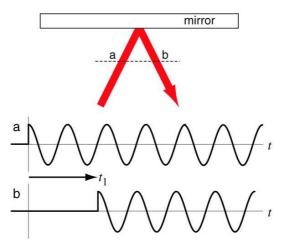


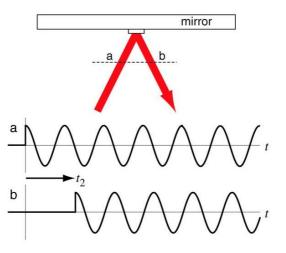


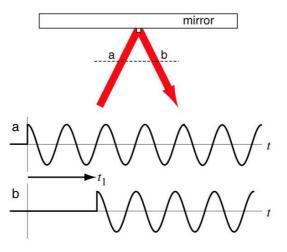


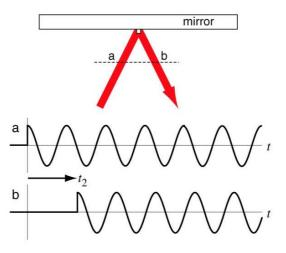


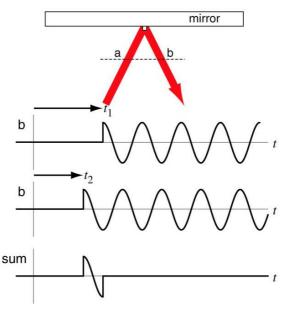
37

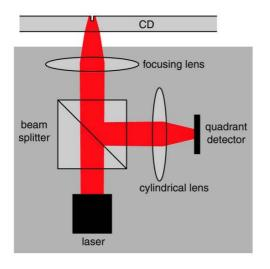


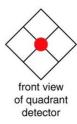


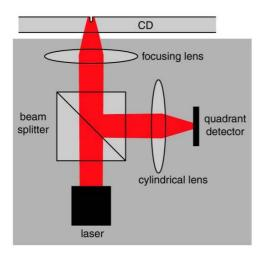




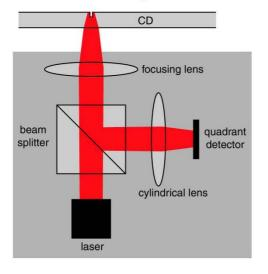


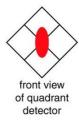





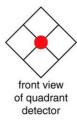


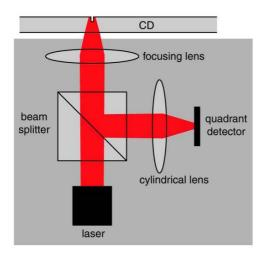


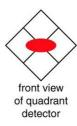


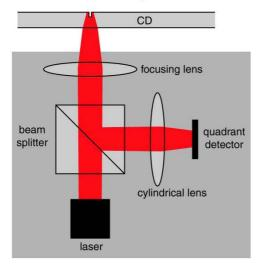














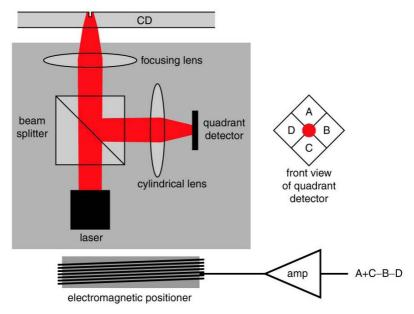
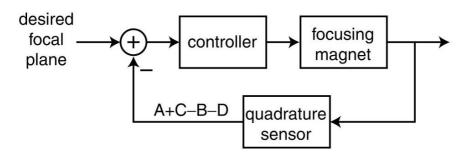




Image removed due to copyright restrictions. Please see Brain, Marshall. "How CDs Work: CD Player Components." HowStuffWorks, April 2000.

# Focusing with feedback














































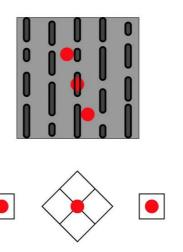


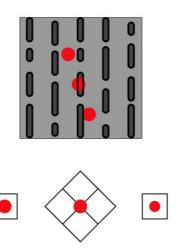


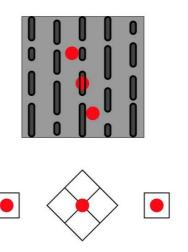


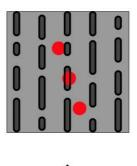


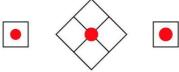


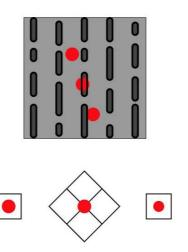


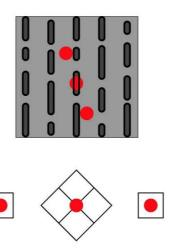


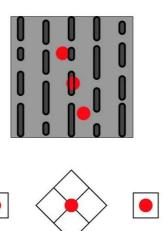


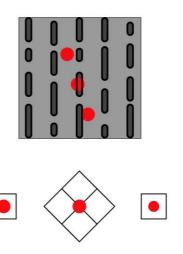


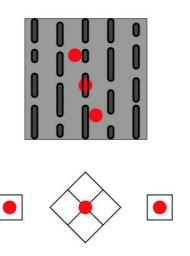












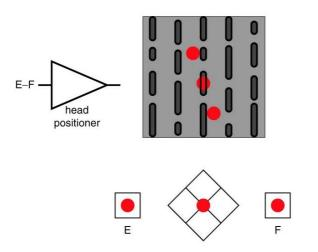
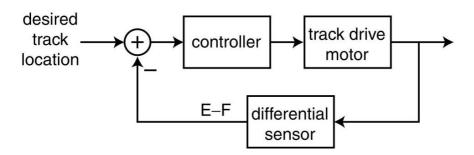


Image removed due to copyright restrictions. Please see Brain, Marshall. "How CDs Work: CD Player Components." HowStuffWorks, April 2000.

# Tracking the tracks with feedback

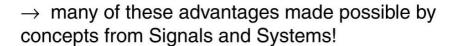


LPs: 100 years of optimization, good fidelity, but

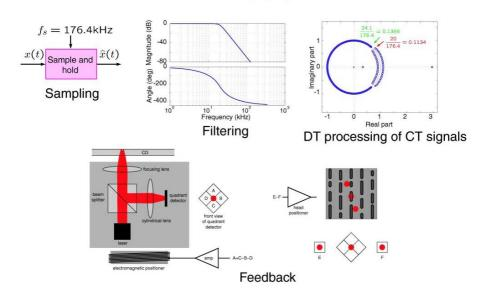
- · fragile: easily scratched
- · lots of distortions: e.g., wow and flutter
- expensive

CDs: much higher fidelity

- nearly indestructible
- very low distortion
- very cheap



From LPs to CDs – and how 6.003 helps get you there



### References:

"The history of the Edison Cylinder Phonograph" http://memory.loc.gov/ammem/edhtml/edcyldr.html

"Audio Compact Disk – An Introduction" by Kelin J. Kuhn http://audio18.stormloader.com/Audio/compact\_disc/audioCD.htm

"How CDs Work" by Marshall Brain http://electronics.howstuffworks.com/cd.htm

MIT OpenCourseWare http://ocw.mit.edu

6.003 Signals and Systems Fall 2011

For information about citing these materials or our Terms of Use, visit: http://ocw.mit.edu/terms.