

Session 3: Marketing Analytics

Forbes CMO Survey

- budget for marketing analytics to increase by 60% this year
- currently about 9% of all marketing budgets
- 37% of decisions are now based on marketing analytics

From your perspective

- competitive advantage
- but recognize strengths and limitations
- Marketing analytics apply both online and offline



A short history

- 1970s foundations of "marketing science"
 - John D. C. Little (MIT Institute Professor), "A Decision Calculus"
 - applications mostly optimization at the aggregate level

1980s – diffusion and more data

- INFORMS Society of Marketing Science formed
- UPC revolution

1990s – field matures

- greatly improved methods.
- insights on allocation, CRM

2000s – disruptive new data and channels

- web revolution
- understanding of complementarities



ANAGEMEN

Representative methods

Allocation of marketing efforts

- Brita, XM, Romanian Bank
- Simplified examples, discuss complexities

Customer lifetime value

- Calyx Flowers
- What is a customer worth?
- Which customers are valuable? (if time)
 - Harrah's Casinos, Direct mail, Carnival Cruise Lines
 - RFM, B/E analyses (MR = MC)



BBVA Compass Hints

- 1. A spreadsheet helps you compute many metrics that are key to the BBVA Compass case.
 - a) Online vs. offline efficiencies. Online done as an example; offline left for practice.
 - b) Funnel measures.
 - c) Search and Display efficiencies.
- 2. Use the spreadsheet to compute the numbers, but think carefully about the implications of the numbers (and about that which cannot be quantified).
- 3. Think carefully about MR vs. MC (marginal revenue vs. marginal cost). Use MR vs. MC to evaluate each search engine and each advertising network and overall spending.
- 4. Neither search, display, sports, nor off line marketing stand alone.
- 5. So that we are all on the same page, you can assume that BBVA's revenue stream is like other banks, that is, about \$240 per annum (M) from a lifetime value of \$800 (CLV) stemming from a 5 year retention (r = 80%) and an 10% interest rate (i = 10%). You can deviate from the assumption of \$240 if you justify the deviation.

Extra credit for computations that explain spending on the Datran Media network or argue why spending on the Datran Media network is a mistake.



Digital Satellite Radio

- spectrum opened to allow two DSRs XM and Sirius
- launched in 2002 (pre-iTunes, Spotify, etc.)
- big fixed costs two satellites, repeaters in cities, talent, music rights
- compared to terrestrial radio
 - commercial-free music
 - universal coverage
 - better sound quality
 - wide variety of programming
- like Brita, a "blades and razor" business
 - subsidize the initial radio
 - make money on subscriptions





SAT

RADIO





Purchase intention scales

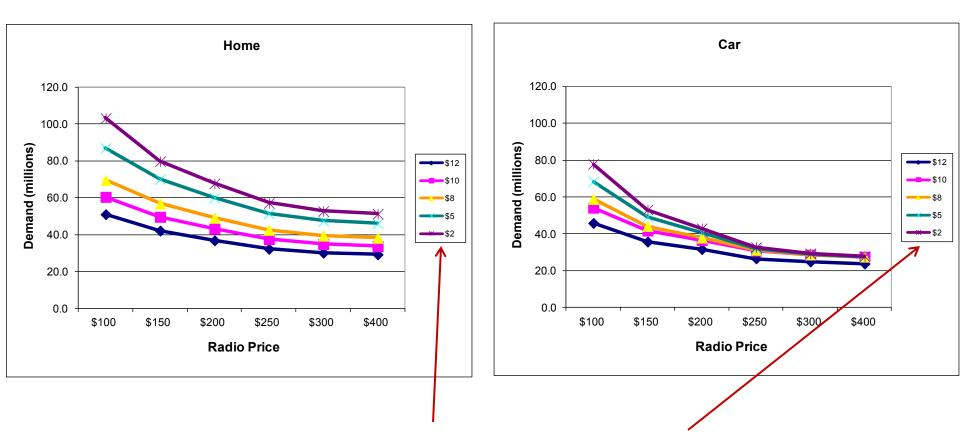
((<u>()))</u> 01	/ER 1 7	O DIGIT	AL CH	IANNELS (DAST TO COAS	T
1	00%CON	MERCIAL FREE MU	ISIC CHANNI	13	THE B	IGGEST NAMES IN NEV	WS	
	Decade	5	Hin-Ho	a & Urban	111 B	FOX News Channel	For Brenter and a set	
	allOr	'40x Peo Hits/Big Band	40 Soul	Casic Seal		223 FOR News Channel	129 Roomberg Bloomberg Radio	
	-	3(s Pep Hits	12 57.27	Adult ESR Nits	122 146			
	945(B)	War Pep Hits	H discove			Walter of AM Neura & Talk	112 CSPAN CSPAN Radio	
	a. 700	70s Pep Hits	45 60 BOR	Snoop Dogg's Classic Hip-Rop/Rap.XI		And the state	133 XMININ The Bob Edwards Show, PRI, APM & WSUR	
		The Provide			125	The Weather Oxennel	244 Caracha 99 News & Information	
			44 IREE108	New Uncut Hip-Hop XL	126 9	CNN en Español SP	245 Quaid de? Kews & Information FR	
,	m Yes	90s Pop Hits	47 City	Urban/R&&/Wix Shews	and the second sec	Susc .		
	Country		48 the heat	Hip-Hop/Crossover Hits		DNALTALK, NEWS & M	USIC	
10	(Internet)	Classic Country	Jazz &	River	11 (39)	Tittel Today's Country cm	24 (Sunny Soft Pop Oldies on	
12	Manny	Americana	70 THE	Indialia	21 103	Top 40 cm	161 (WSTX) Nashville Country on	
		Willie Nelson's	n water.	Smooth/Contemporary Jazz	22	Variety/Adult Hits on	173 Talk & Information	
14	Blugens	Traditional Country Bluegram	TO INVICTO	Smooth Contemporary Jazz	THER	ESTISPORTS PACKAGE	Mineral and	
11	village	Sale	73 2792	American Standards				
16	miller16	New Country Mits	73 Winsorville		540	Sports Talk/Play-by-Play	175 MLB Horse Plate" 24/7 MLB" News & Talk	
17		101-8-901 Country SuperStars	74 BLande Line	Becs.	341	Sports News	176-189 14 Major League Baseball* Play-by-Play Channels	
	COUNTRY	wire we causey supersides	1 Marsha			man about the	190 📑 "Play-by-Play on Español SP	
	Pop & I	all the	Lifesty		8-90	XM Sports Nation – Talk SuperStars Powered by SPORTING ADMS AADIO	191-193 ACC ACC Football/Basketball	
			and an other states of the	in press to reaction		24/7 NASCAR* Rading/Talk	194-196 Pac-10 Feetball/Basketball	
20	Sheet W	Top 20 Hits	76 Anetwing	Edectic Free Form 3248-60		IndyCar*Series Racing	197-199 Big Ten Football/Basketball	
23		Love Songs Lite Pop	7 9400	New Age		The PGA TOUR* Network/ Live Coverage & Golf Talk	200 Rig Ent Football Baskethal	
25	Usind	Adult Contemporary	18 Oscape	Beautiful Mazic		Sports en Español/ Maxican League Soccer SP	204 RCE & Play by Play	
26	Plonees	Modern Adult Hits			172 SP08	Men's Lifestyle & Sports Talk FR	205-209 NHL Nitt. Netay Play-by-Play	
27	DREWERCO	Movie Soundtrades	Dance		Thit pottern	wis own for sports treadean schedules. Games schjant to	enlebity A1 parts schedules subject/scharge	
28	OF BOULDE	Shew Tunes	10 mics-18	House/Progressive	AWAR	D-WINNING KIDS & FA	MILY CHANNELS	
29	and the	International Hits	a bpm	Dance Hits	115 -20	Radio Dinney	116 zowicida Olidan	
30	Sales of	Cantemporary Hits	12 1222022	Electronica/Trance			116 Schriftliche Oliden	
			8 Church	Disco/Classic Dance	ESPEC	TALLY FOR WOMEN		
	Christia		a) इम्स	Smooth Dectronic	155 📃	Women's Talk & Lifestyle	156 OPRAH Oprah & Friends	
12	message	Christian Pop & Rock			ALLST	TAR TALK & ENTERTAIN	INACAIT	
33	SER	Gospel	Latin					
34	enligh an	Southern Gespel	* FUEGO	Reggaetan SP	152	Extreme Talk	168 FOX News Talk	
		4	11 VUVA	Latin Pop Hits SP	162	El Entertairment	169 BRwee African-American Talk	
	Rock		* *	Regional Mexican SP	10	Books & Drama	170 Ovistian Talk	
40	Contra La	Deep Classic Rock	H Colorte	Tropical SP	14 Rati		171 Braders'Channel	
41	energiciente	10s Hard Rock AL				SADIO Experts & Advice	200 200 Concerts/Festivalu/ Special Features & Events	
42	Lan m	Heavy Metal XI.	World		166	Conservative Talk	212 The Opie & Anthony Show/ The Ran & Fer Show K	
43	XMU	Indio/College/Unsigned	100 pp.85.m	New & Emerging Music FR	167 🔍	Progressive Talk		
44	Fred	Cassic Alternative	101	Reggae	SUPER	RSTAR COMEDY		
45	Sacant	Adult Album Rock	102	Pop Hits PR	and the second second second	TILE? Uniensered Convedy RL	153 CLARGER Uncensored Comedy 31	
46	OR	Early Classic Rock				IVS Comedy		
47	Gibel	New Alternative	Classic	al			154 June / June / National Lampoon Radio	_
48	Source	New Hard Rock AL	110 Firfulsics	Traditional Causical	INSTA	NT TRAFFIC, WEATHER	& ALERTS must traffic	
49	Hannah	Later Cassic Back	112 1/02	Opera/Classical Vecals	210 Bosten, I	MA 216 Detroit, MI	222 Los Angeles, GA 228 Tampa/St. Peterabury	s.R.
50	Lot	Acceptic Rock	113 308/741	Classical Favorites 304140	211 New Tori 212 Philadel	Iphia, PA 218 St. Louis, MD	223 San Diego, CA 229 Orlando, R. 224 Phoenix, AZ 230 Miami Ft. Laudentain	
12	- VERGE	Emerging Artists	marine	Constantines XPEIO	213 Baltimor 214 Washing	ston-SK 225 Seattle WA	225 Dallau/Fort Worth, TX 247 (1) XM Emergency AM	at
-	finans	Punk/Raticen/Siz 21			215 Pittsbury		227 Milanta, GA	3
54	1037	90s. Alternative			EMPrentana a El Maytechalle for Phane call XM	er Charnel 1. Myourr repticifianguage Kalaner Ger er 1400 1014 (6000 Im 1400 1000 Im 1400	ter Ch. 200 special event dates and terms.	
1					Non Col Available on Col	om Wacking Option MeD Sensord Doord Stath Torre movers See Otalier 1,2006 - Algragmanning Chaves Despa	media	m
				And I All Real Property lies of the level of		and the second s	n men angen en van gest Halter voordin oom for gedaten. GODE Alf Lakalike ka	nis.

Taking everything into account, how likely are you to subscribe to XM radio at \$8 per month.

Certain, practically certain (99 in 100) Almost sure (9 in 10) Very probable (8 in 10) Probable (7 in 10) Good possibility (6 in 10) Fairly good possibility (5 in 10) Fair possibility (4 in 10) Some possibility (3 in 10) Slight possibility (2 in 10) Very slight possibility (1 in 10) No chance, almost no chance (1 in 100)



Demand curves Depends on radio and subscription prices.



Subscription price per month.



SATELLITE

RADIO



Quantify demand and revenue vs. subsidy & price

Demand projected for radios (millions), home plus car					\rightarrow	Revenue/	month for	radios (\$m	illions), de	emand x pri	се	
	\$12	\$10	\$8	\$5	\$2		\$12	\$10	\$8	\$5	\$2	
\$400	53.1	61.3	65.9	73.9	79.1		\$637	\$613	\$527	\$370	\$158	
\$300	55.1 <u>^</u>	63.5	68.3	76.5	82.1	í	\$661	\$635	\$546	\$383	\$164	
\$250	58.9	68.4	73.9	83.4	89.9	/	\$707	\$684	\$591	\$417	\$180	
\$200	68.5	79.8	87.2	100.7	110.7	/	\$822	\$798	\$698	\$504	\$221	
\$150	77.9	91.4	101.1	119.3	132.9		\$935	\$914	\$809	\$597	\$266	
\$100	96.9	114.6	128.4	155.4	181.0	/	\$1,163	\$1,146	\$1,027	\$777	\$362	

Add home and car.

Revenue/month = price * subscriptions per month



SATELLITE

RADIO



Consider subsidy

Demand projected for radios (millions), home plus car						\rightarrow	→ Revenue/month for radios (\$millions), demand x p				emand x pri	се
	\$12	\$10	\$8	\$5	\$2		\$12	\$10	\$8	\$5	\$2	
\$400	\$53	61.3	65.9	73.9	79.1		\$637	\$613	\$527	\$370	\$158	
\$300	55.1	63.5	68.3	76.5	82.1		\$661	\$635	\$546	\$383	\$164	
\$250	58.9	68.4	73.9	83.4	89.9		\$707	\$684	\$591	\$417	\$180	
\$200	68.5	79.8	87.2	100.7	110.7		\$822	\$798	\$698	\$504	\$221	
\$150	77.9	91.4	101.1	119.3	132.9		\$935	\$914	\$809	\$597	\$266	
\$100	96.9	114.6	128.4	155.4	181.0		\$1,163	\$1,146	\$1,027	\$777	\$362	

Net revenue/month assuming 5 year payback						Net reven	ue/month	ie/month assuming 10 year payback			
	\$12	\$10	\$8	\$5	\$2	\$12	\$10	\$8	\$5	\$2	
\$400	\$544	\$505	\$411	\$239	\$18	\$590	\$559	\$469	\$304	\$88	
\$300	\$500	\$449	\$346	\$158	(\$77)	\$580	\$542	\$446	\$270	\$44	
\$250	\$500	\$443	\$331	\$124	(\$136)	\$603	\$564	\$461	\$270	\$22	
\$200	\$541	\$471	\$340	\$91	(\$232)	\$682	\$634	\$519	\$297	(\$6)	
\$150	\$570	\$486	\$335	\$38	(\$357)	\$752	\$700	\$572	\$317	(\$45)	
\$100	\$652	\$542	\$351	(\$41)	(\$591)	\$908	\$844	\$689	\$368	(\$115)	

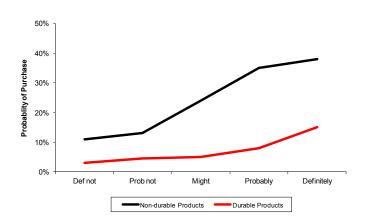


Subsidy spread over 60 months (5 years).

Subsidy = amount manufacturer needs to have incentives to sell radio – amount retailer pays manufacturer. 15.810 Marketing Management

Other considerations

"intent" scales over-forecast demand



	\$12	\$10	\$8	\$5	\$2
\$400	\$544	\$505	\$411	\$239	\$18
\$300	\$500	\$449	\$346	\$158	(\$77)
\$250	\$500	\$443	\$331	\$124	(\$136)
\$200	\$541	\$471	\$340	\$91	(\$232)
\$150	\$570	\$486	\$335	\$38	(\$357)
\$100	\$652	\$542	\$351	(\$41)	(\$591)
	A 4 A	A 4 A	AO	A =	AA
	\$12	\$10	\$8	\$5	\$2
\$400					
ΨΤΟΟ	\$123	\$115	\$93	\$54	\$4
\$300	\$123 \$113	\$115 \$102	\$93 \$79	\$54 \$36	\$4 (\$17)
•				-	
\$300	\$113	\$102	\$79	\$36	(\$17)
\$300 \$250	\$113 \$113	\$102 \$101	\$79 \$75	\$36 \$28	(\$17) (\$31)

- compare projected revenue to
 - cost of advertising
 - marginal cost of talent and programming
 - fixed cost of satellites and infrastructure



FLLITE

SAT

RADIO

XM – what happened

- launched at \$12.95.
- iPod and other technology became more car-based
- How do you differentiate vs. Sirius Satellite Radio?
- Howard Stern \$500M; MLB \$650M; Oprah \$55M.



SATELLITE

RADIO

Basic ideas



- laboratory experiments (e.g., BASES) or market research (e.g., intent scales) give you response curves
- use the response curves to compute revenue at various costs
- there is some "art" as well as science
- compare to fixed costs, subsidies, etc.
- identify the best marketing allocation
- however,
 - do not do it blindly
 - use judgment and strategic positioning



ANAGEME

Any questions on forecasting spreadsheets?

Next topic: funnel measures.



Romanian Bank



- Concept of a funnel
- Can diagnose at all levels which are working, which are not.
- Goal is to get conversions out the end of the funnel and do so cost effectively.

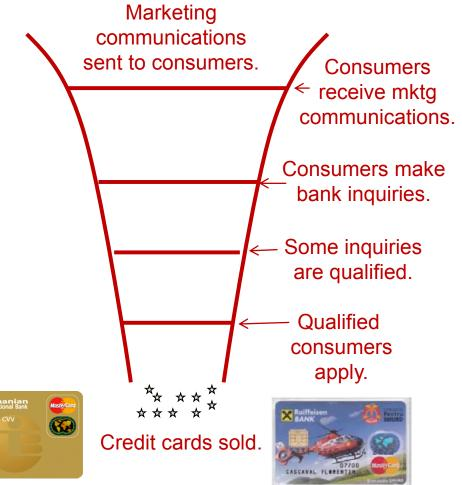




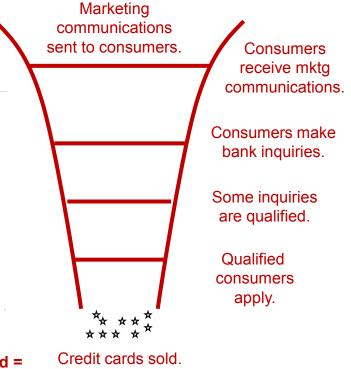
Image of building © unknown. All rights reserved. This content is excluded from our Creative Commons license. For more information, see http://ocw.mit.edu/help/faq-fair-use/.



Using the funnel

Funnel measures

	Prospects	Inquiries	Qualifica	Conversion
	Reached		tion Rate	Rate
Direct mail	2,500,000	3.0%	60%	85%
Take ones	2,000,000	2.5%	30%	85%
FSIs	3,500,000	1.5%	30%	85%
Direct sales	60,000	25.0%	60%	85%
Branch cross-sell	50,000	50.0%	90%	85%
Total or average	8,110,000	16.4%	54.0%	85.0%
No direct mail	5,610,000	19.8%	52.5%	85.0%





Hit rate = inquiries * qualification rate * conversion rate (multiply the three columns)

Cards sold = hit rate * prospects





Image of building © unknown. All rights reserved. This content is excluded from our Creative Commons license. For more information, see http://ocw.mit.edu/help/faq-fair-use/.

15.810 Marketing Management

Computing marketing effectiveness



All customers

	Cost per item	Hit Rate
Direct mail	0.50€	1.5%
Take ones	0.10€	0.6%
FSIs	0.05€	0.4%
Direct sales *	0.50€	12.8%
Branch cross-sell	1.00€	38.3%
Total or average	0.43€	10.7%
No direct mail	0.41€	13.0%

We can repeat for

- affluent customers
- non-affluent customers
- various combinations of marketing tactics

* 3,000 euros per rep at 10 branches



Cost per customer = (cost per item)/(customers per item) = (cost per item)/(hit rate)

Image of building © unknown. All rights reserved. This content is excluded from our Creative Commons license. For more information, see http://ocw.mit.edu/help/faq-fair-use/.



Can now make decisions

- Decision to launch
 - compare revenue and costs
- Compare to
 - fixed costs of bank
 - fixed costs of advertising

Same concept for

- web-based advertising
- keyword advertising
- search-engine optimization



Image of building © unknown. All rights reserved. This content is excluded from our Creative Commons license. For more information, see http://ocw.mit.edu/help/faq-fair-use/.

Basic ideas – funnel



- Goal is sales out the end of the funnel.
- Use funnel to diagnose bottlenecks.
- Compute effectiveness of marketing actions.
- Compare to revenue, invest if MR > MC.
- Compare to fixed costs, invest if net revenue > costs.




Any questions on funnel analytics?





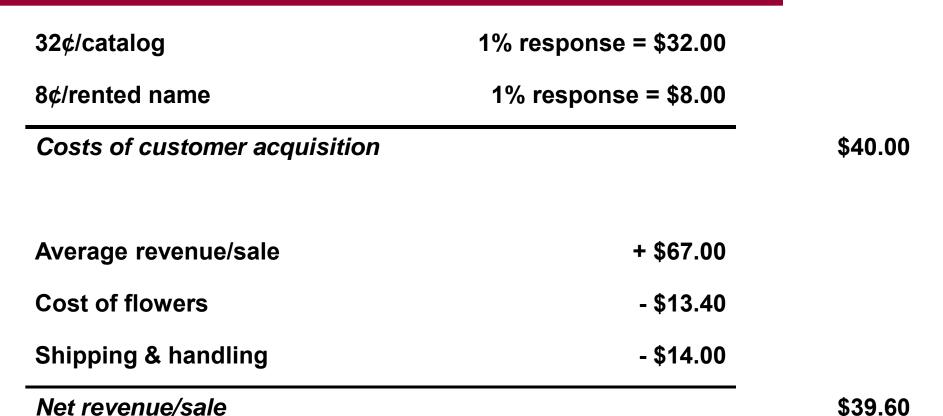
Customer lifetime value





© Calyx Flowers. All rights reserved. This content is excluded from our Creative Commons license. For more information, see http://ocw.mit.edu/help/faq-fair-use/.

Calyx Flowers



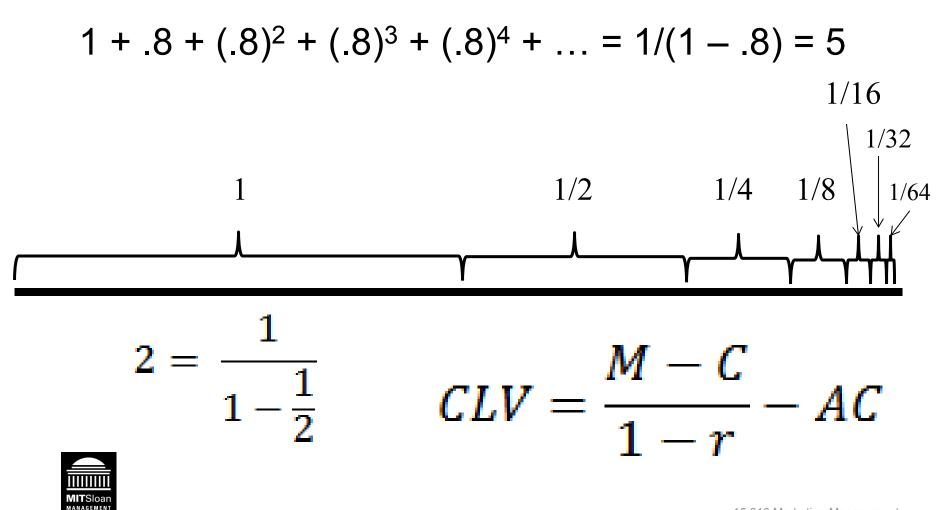




How do you make money?



Retention formula





Retention formula



$$1 + .8 + (.8)^2 + (.8)^3 + (.8)^4 + ... = 1/(1 - .8) = 5$$

Retention	Lifetime value
95%	20
90%	10
85%	6.7
80%	5
75%	4
50%	2

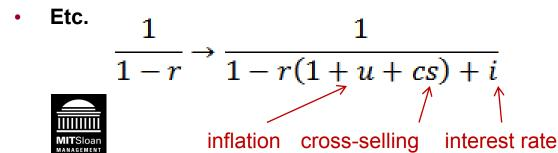


Recall

XM

Other considerations

- Discounting future cash flows (i)
- Inflation in prices (*u*)
- Cross-selling (cs)
- Increased frequency
- Decreased costs of selling
- Decreased costs of flowers
- Word of mouth





CALYX & COROLLA



What business gift

keeps your company's image



fresh in customers' minds...makes a lasting impression on clients and

colleagues...perfectly conveys

greetings of the season (every season)...and lets you choose what you want-when you



want it...and can be ordered with one convenient, toll-free call? Please see page 2 for answers

© Calyx Flowers. All rights reserved. This content is excluded from our Creative Commons license. For more information, see http://ocw.mit.edu/help/faq-fair-use/.

Questions



- Suppose we send bad flowers, how much would we be willing to pay to keep the customer?
- Are all customers the same? How do we keep track?

CALYX & COROL the flower lover's flower company*	LA.	
6655 Shelburne Road Shelburne,VT 05482		
253639 ***********************************	A571152P TO**5-DIGIT 02421	Z=0048290996
Illumbeldulahiludh	lladulladuld	

• Can we expect the hit rates (1%) to continue?



© Calyx Flowers. All rights reserved. This content is excluded from our Creative Commons license. For more information, see http://ocw.mit.edu/help/faq-fair-use/.



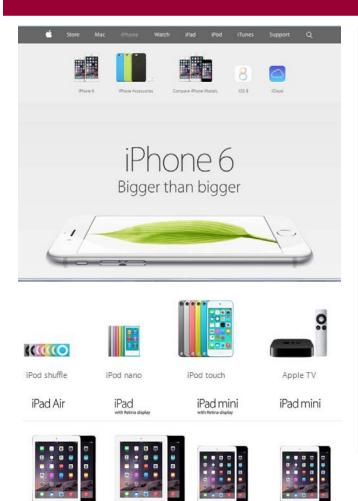


Should Calyx advertise on TV?

- Suppose you can advertise at 42¢ per household?
 - What response rate do you need?
 - Could it vary by programming?
- Suppose the average sale is \$34/bouquet (vs. \$67)?
- Suppose the average catalog response is 4% (vs. 5%)?
- Suppose the retention rate is 75%?
- Would you ever give away a vase?



CLV for markets with "blades and razors" is common



iTunes. Home to everything that entertains you.

iTunes is the best way to organize and enjoy the music, movies, and TV shows you already have — and shop for the ones you want to get. You can even listen to free streaming radio stations with iTunes Radio. iTunes works on Mac, PC, iPad, iPhone, iPod touch, and Apple TV.



MANAGEMENI

Marketing images © Apple, Inc. All rights reserved. This content is excluded from our Creative Commons license. For more information, see http://ocw.mit.edu/help/faq-fair-use/.

Summary of CLV



- Customer lifetime value
 - initial sales vs. retention
 - evaluate marketing actions catalog mailings, advertising
 - evaluate service costs
- CLV works hand in hand with marketing allocation
 - can compare CLV for different marketing strategies
 - can make decisions on whether to launch new service or product
 - useful whether a big company or entrepreneur
 - if not sure of demand, at least can compute breakeven (B/E)
 - if not sure of response rate, can estimate from industry norms



Any questions on CLV?



Doing CLV and allocation by customer or customer-group

• Some examples so far

- Romanian Bank all customers or just affluent customers
- Calyx & Corolla track revenue and retention by customer number

Focused examples

- Harrah's Entertainment
- Direct-mail RFM
- Carnival Cruise Lines





Harrah's Entertainment

- Total Gold player-card program to enhance loyalty
 - created a 300-gigabyte transactional database
 - names, addresses, ages, gambling spending, preferences
 - supplement with surveys and qualitative interviews
- Identify gamblers who would lead to "same-store" growth
- E.g., 26% of the gamblers generated 82% of revenues
 - were they the "whales?"
 - if so, how do we identify them?



Promo image of casino © Harrah's. All rights reserved. This content is excluded from our Creative Commons license. For more information, see http://ocw.mit.edu/help/faq-fair-use/.

Carnival Cruise Lines

- Like Harrah's, Carnival has a "Sail & Sign" card
- Like Harrah's, Carnival has a very large transactional database

Carnival Cruise Lines

- over 20 ships
- typical ship has about 3,000 passengers
- typical cost about \$1,500-\$2,000 per person/per week
- but many \$300 3-day cruises in the shoulder seasons
- families, singles, 35-55, \$65K in annual income



Promo image of cruise ship © Carnival Cruise Line. All rights reserved. This content is excluded from our Creative Commons license. For more information, see http://ocw.mit.edu/help/faq-fair-use/.



CLV and Transactions

• CLV

- in a typical cruise, 2/3 are new to Carnival
- CLV ~ 2 cruises, 12-25 months apart
- 85% booked by agents at a 10% commission



Promo image of cruise ship © Carnival Cruise Line. All rights reserved. This content is excluded from our Creative Commons license. For more information, see http://ocw.mit.edu/help/faq-fair-use/.



Where is Carnival?

	Low Customizability	High Customizability
High Repurchase Frequency	Loyalty rewards Customer tracking	Personalized operations Differentiated offerings
Low Repurchase Frequency		Acquisition customized Analytics on demographics, etc. More sales during transaction

Where is Harrah's?



Promo image of cruise ship © Carnival Cruise Line. All rights reserved. This content is excluded from our Creative Commons license. For more information, see http://ocw.mit.edu/help/faq-fair-use/.

Banner morphing on CNET

Among context-targeted consumers

- click-through per banner
 - morphing: 0.307 of 1%
 - no morphing: 0.168 of 1%
 - 83% lift *p* < 0.01
- click-through per consumer
 - morphing: 0.250 of 1%
 - no morphing: 0.127 of 1%
 - 97% lift *p* = 0.028




Images © HTC. All rights reserved. This content is excluded from our Creative Commons license. For more information, see http://ocw.mit.edu/help/faq-fair-use/.



Banner morphing at GM

Matching on cognitive-style and buying stage.

clic	k-through per banner								
_	matched:	0.97%							
_	control:	0.26%							
_	245% lift	<i>p</i> < 0.01							
clic	k-through per consume	r							
_	matched:	15.9%							
_	control:	9.6%							
-	66% lift	<i>p</i> < 0.01							
brai	nd consideration								
-	matched:	42.8%							
_	control:	32.9%							
-	30% lift	<i>p</i> < 0.01							
pur	purchase likelihood								
_	matched:	3.28%							
_	control:	3.05%							
_	8% lift	<i>p</i> < 0.01							



Chevy images © General Motors. All rights reserved. This content is excluded from our Creative Commons license. For more information, see http://ocw.mit.edu/help/faq-fair-use/.





Analytics summary

- Allocation of marketing resources how much on advertising?
- Customer lifetime value (CLV) how much to spend to retain?
- Identifying profitable customers whom to serve?
- Same store or same transaction get more from each transaction.
- Simple analytics powerful. Complex analytics build on simple ideas.



15.810 Marketing Management: Analytics, Frameworks, and Applications Fall 2015

For information about citing these materials or our Terms of Use, visit: http://ocw.mit.edu/terms.